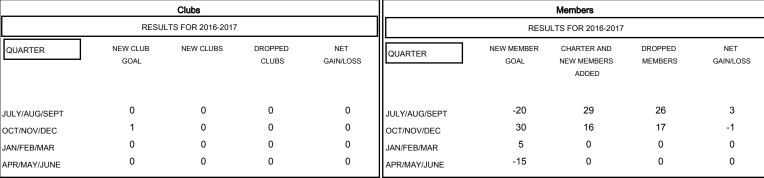


MONTHLY MEMBERSHIP PROGRESS REPORT

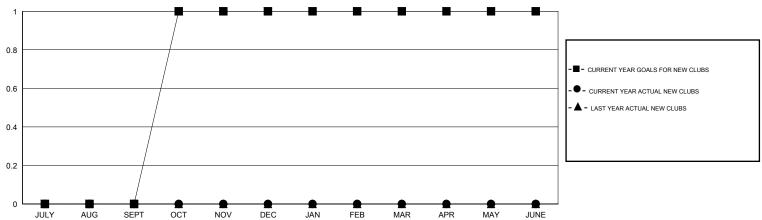
District 17 A

Results as of: 10/31/2016

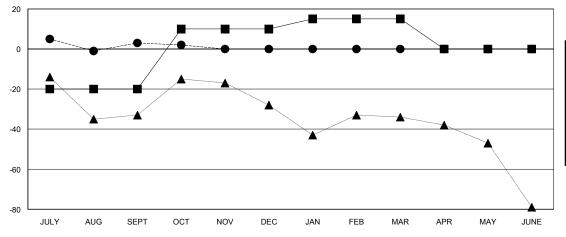
GMT: OPEN LOCATION KANSAS GMT CA 1



GOALS AND ACTUAL NEW CLUBS CUMULATIVE



GOALS AND ACTUAL MEMBERS CUMULATIVE



-■-	CURRENT YEAR GOALS FOR NEW
MEMA	EDS

- CURRENT YEAR ACTUAL MEMBERS

- ▲ - LAST YEAR ACTUAL MEMBERS

DROPPED CLUBS: 0	
DROPPED MEMBERS	
DECEASED	5
CLUB CANCELLED	0
OTHER	38
TOTAL	43

21 CLUBS OF 84 ADDED 1 OR MORE NEW MEMBERS	GENDER DISTRIBU MALE FEMALE	TION 1,324 (71.53%) 527 (28.47%)	
CLICK HERE FOR HEALTH ASSESSMENT DATA	FAMILY UNIT MEMBERS HEAD OF HOUSEHOLD		425 209

NON-HEAD OF HOUSEHOLD

216